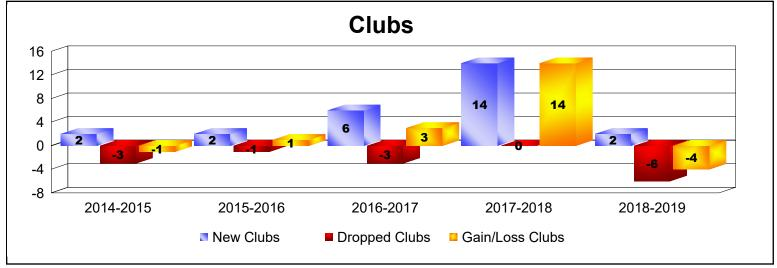
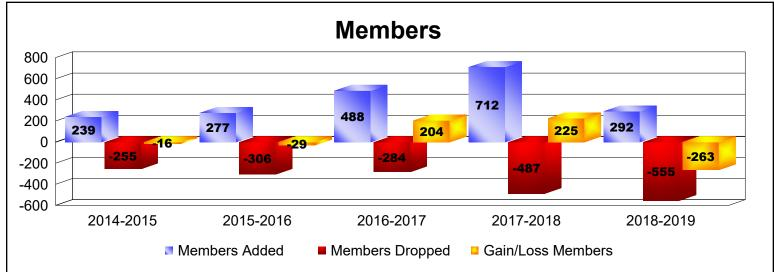
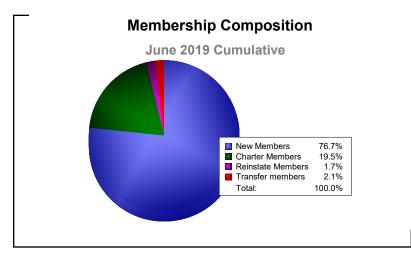
District O 2

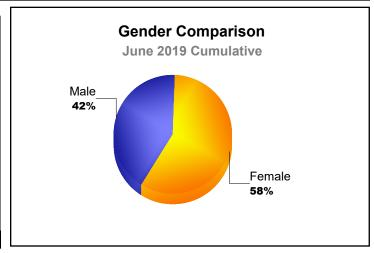
As of June 2019 Cumulative

| Year | New Clubs | Dropped Clubs | Gain/ Loss Clubs | New Members | Charter Members | Reinstate Members | Transfer Members | Total Member Added | Total Members Dropped | Gain/ Loss Members |
|-----------|--------------|------------------|------------------------|----------------|--------------------|----------------------|---------------------|--------------------------|-----------------------------|--------------------------|
| 2014-2015 | 2 | -3 | -1 | 192 | 44 | 1 | 2 | 239 | -255 | -16 |
| 2015-2016 | 2 | -1 | 1 | 211 | 44 | 15 | 7 | 277 | -306 | -29 |
| 2016-2017 | 6 | -3 | 3 | 329 | 143 | 3 | 13 | 488 | -284 | 204 |
| 2017-2018 | 14 | 0 | 14 | 340 | 366 | 4 | 2 | 712 | -487 | 225 |
| 2018-2019 | 2 | -6 | -4 | 224 | 57 | 5 | 6 | 292 | -555 | -263 |
| Average | 5 | -3 | 3 | 259 | 131 | 6 | 6 | 402 | -377 | 24 |









MBR0065 Page 1 of 1 10/23/2019 1:29:17PM